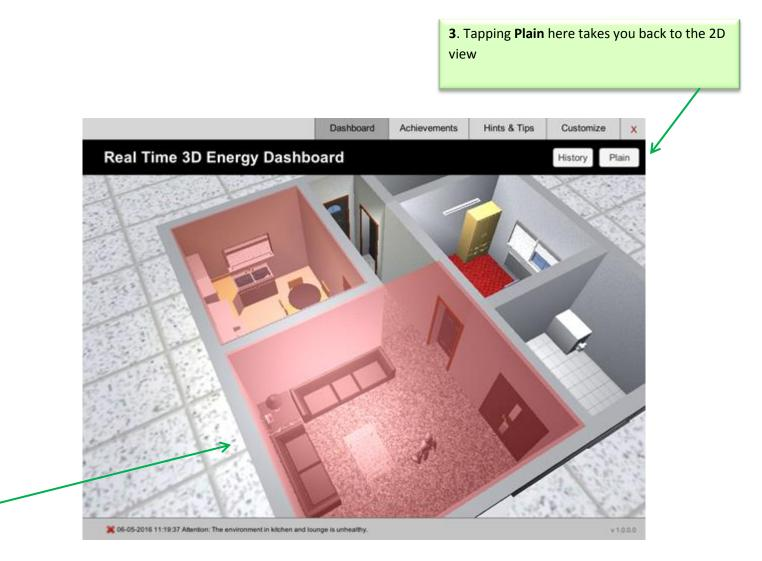


#### Your energy dashboard – 3D view

1. This screen shows you some of the same information in a different way. The kitchen and/or the living room will flash red if there is an issue you need to look into. Your house does not have sensors in other rooms so these rooms will not show issues. You can find out more about the issue, and the time it was recorded, on the bottom panel. For further information about the issue, you should look at the 2D view.

2. Tapping on a room takes you to the hints and tips house. In a later update to the application, you will be able to see hints and tips about how to address issues with the indoor environmental conditions in your home (humidity, carbon dioxide and temperature levels).



# Achievements menu screen

**1.** This screen summarises the savings you had made since the start of the trial, any goals you have set yourself, and any rewards you have earned. You can tap on each box to look in more detail.

			Dashboard	Achievements	Hints & Tips	Customize	
Achieve	ements						
the beginning of positive amour savings each vinegative amou energy consum Note: The resu and are dependent	nt would mean week while a int shows more	> Displa been add a keeps your s gener that y	als nplete 0 ts: 0 tys number of goal completed or any i ated by the syster ny number of goals track of your pro- tet target savings, ated in case syste ou may not be abli al successfully.	alerts n. User can s. The system gress against An alert is m detects	system. A user by accessing hi keeping the env	more info : oints achieved. e rewarded by the can earn points nts and tips, inonment in ideal tively consuming	

### **Exploring your savings**

1. Here you will be able to see your estimated savings, in pounds and pence. Dashoord Achievements Hints & Tips Customize **Achievements - Savings** Displays saving (est.) made from start of the day (12am) < 2016 > January, 2016 until now. Total: £ 0.00 est. User can select a month to see how much they have Electricity: £ 0.00 saved (est.) during that month. £ 0.00 Gas: Note: The results are estimated and are dependent on the unit price set for gas, electricity and water meter. Today Electricity: £ -0.01 est. Gas: £ 0.10 est. O There is not enough data to compare and calculate savings.

2. Selecting a month and a year allows you to see your savings within that month, compared to the same time the previous month.

The app can only show information starting from the month in which your equipment was installed.

#### Viewing and setting your goals

**1.** Here you can see any targets you have set yourself and how much you have saved so far.

				Dashboard	Achievements	Hints	& Tips	Customize	x
4	chieveme	nts - Goa	als						
	Target Savings	Achieved	Start Date	End Date	Status	Alerts		>	
	£5.00	£0.13	06-05-20	31-05-20	Keep going!	0	EdR		
C	£5.00	£0.00	01-06-20	30-06-20	Pending	0	EdR	<	
C	£5.00	£0.00	01-07-20	31-07-20	Pending	0	EdR		
ľ	£5.00	£0.00	01-08-20	31-08-20	Pending	0	EdR		
	£5.00	£0.00	01-09-20	30-09-20	Pending	0	Ed		
	£5.00	£0.00	01-10-20	31-10-20	Pending	0	Ed.		
	£5.00	£0.00	01-11-20	30-11-20	Pending	0	Edt		
	£5.00	£0.00	01-12-20	31-12-20	Pending	0	Ed.		
Γ	£5.00	£0.00	01-01-20	31-01-20	Pending	0	ER		
ľ	£5.00	£0.00	01-02-20	28-02-20	Pending	0	EdR		
ľ	£5.00	£0.00	01-03-20	31-03-20	Pending	0	Ed.		
ſ	£5.00	£0.00	01-04-20	30-04-20	Pending	0	EdR		
ľ	£5.00	£0.00	01-05-20	31-05-20	Pending	0	EdR		
ľ	£5.00	£0.00	01-06-20	30-06-20	Pending	0	EdR		
							_		
								v1.0	0.0

## Seeing your rewards

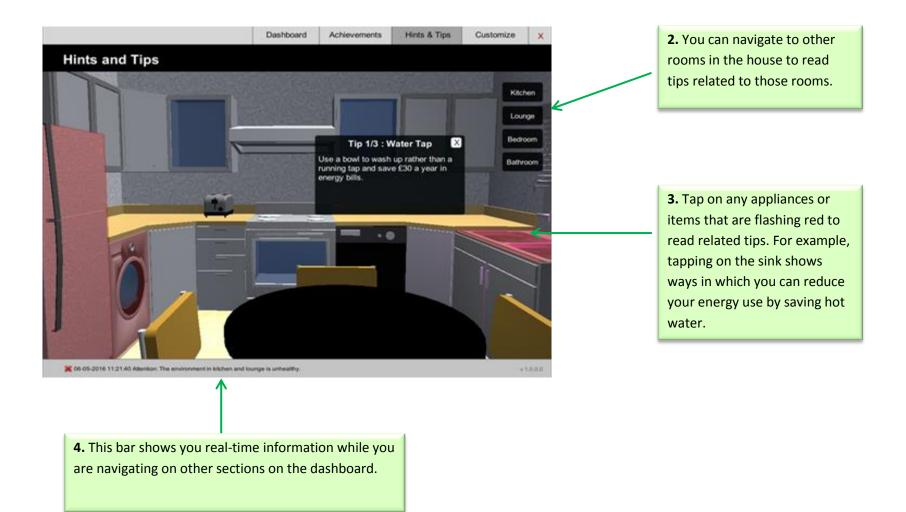
**1.** Here you can see how many points you have earned through completing different sections.

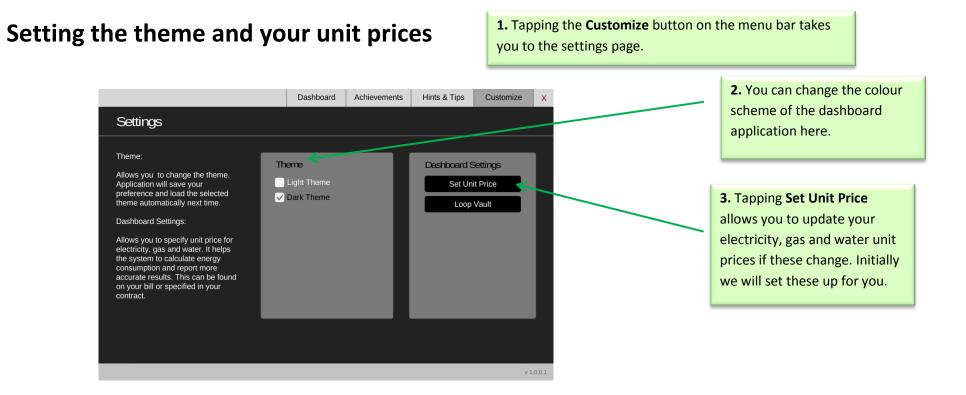
The Rewards system is still under development, so if you have any ideas for what you would like to see here, do let us know!

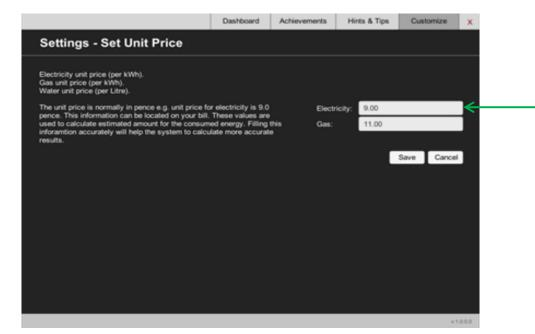


## **Hints and Tips**

**1.** On this screen you can find out ways of saving energy and making your home environment healthier.







4. You can view and change you unit price here, and click
save to confirm any changes.
This is how we calculate your spend and savings.

Economy 7 customers will see a weighted average unit rate across day and night. In a later update to the app, we will add functionality to have a separate day and night rate.